TECHNICAL DATA DATA SHEET 4121, REV. D

# POWER SCHOTTKY RECTIFIER Very Low Voltage Drop

(S-100 for JANTXV equivalent screening and SS for JANS equivalent screening is available)

DESCRIPTION: A 60 VOLT, 120 AMP, POWER SCHOTTKY RECTIFIER IN A HERMETIC SHD-3/3B PACKAGE.

## **MAXIMUM RATINGS**

ALL RATINGS ARE @  $T_C$  = 25 °C UNLESS OTHERWISE SPECIFIED.

RATING	SYMBOL	MAX.	UNITS
PEAK INVERSE VOLTAGE		60	Volts
MAXIMUM DC OUTPUT CURRENT (With Cathode Maintained @ Tc=100 °C)		120	Amps
MAXIMUM NONREPETITIVE FORWARD SURGE CURRENT		1450	Amps
(t=8.3ms, Sine)			
MAXIMUM JUNCTION CAPACITANCE (V <sub>r</sub> =5V)	Ст	5000	pF
MAXIMUM THERMAL RESISTANCE (Junction to Mounting Surface, Cathode)		0.38	°C/W
MAXIMUM OPERATING AND STORAGE TEMPERATURE RANGE		-65 to + 175	°C

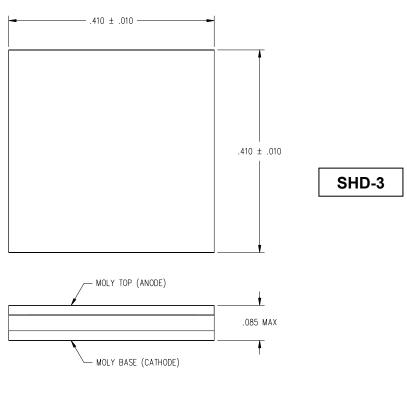
## **ELECTRICAL CHARACTERISTICS**

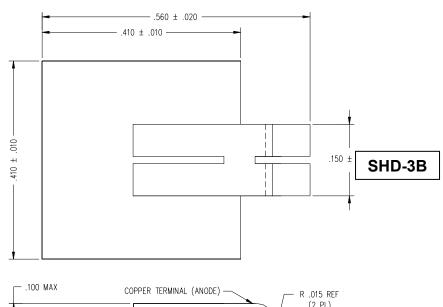
CHARACTERISTIC	SYMBOL	MAX.	UNITS
MAXIMUM FORWARD VOLTAGE DROP, Pulsed (I <sub>f</sub> = 120 Amps)			
T <sub>J</sub> = 25 °C	$V_{f}$	0.83	Volts
T <sub>J</sub> = 125 °C	• •	0.78	
MAXIMUM REVERSE CURRENT (Ir @ 60V PIV)			
T <sub>J</sub> = 25 °C	l <sub>r</sub>	3	mA
T <sub>J</sub> = 125 °C		180	

## TECHNICAL DATA DATA SHEET 4121, REV. D

# **MECHANICAL DIMENSIONS\*: In Inches / mm**

\*Dimensions shown are with solder dipping.



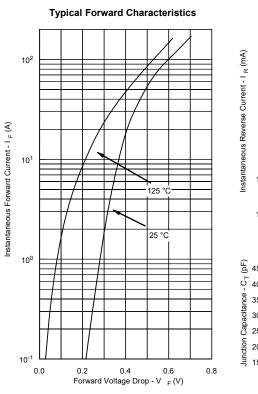


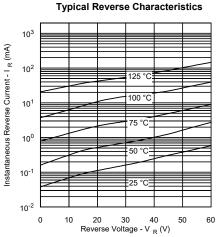
## TECHNICAL DATA DATA SHEET 4121, REV. D

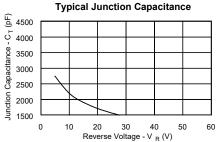
## **PINOUT TABLE**

TYPE	PIN 1 (Base)	PIN 2
SINGLE RECTIFIER	CATHODE	ANODE

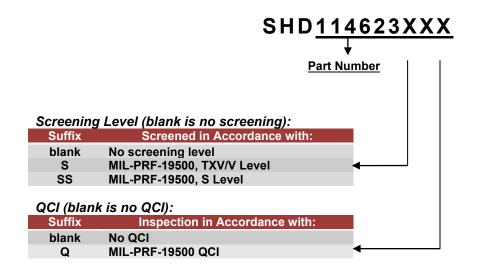
Note: The Vf curves are for unpackaged die only







## PART ORDERING INFORMATION:



#### **SENSITRON**

## TECHNICAL DATA DATA SHEET 4121, REV. D

#### DISCLAIMER:

- 1- The information given herein, including the specifications and dimensions, is subject to change without prior notice to improve product characteristics. Before ordering, purchasers are advised to contact the Sensitron Semiconductor sales department for the latest version of the datasheet(s).
- 2- In cases where extremely high reliability is required (such as use in nuclear power control, aerospace and aviation, traffic equipment, medical equipment, and safety equipment), safety should be ensured by using semiconductor devices that feature assured safety or by means of users' fail-safe precautions or other arrangement.
- 3- In no event shall Sensitron Semiconductor be liable for any damages that may result from an accident or any other cause during operation of the user's units according to the datasheet(s). Sensitron Semiconductor assumes no responsibility for any intellectual property claims or any other problems that may result from applications of information, products or circuits described in the datasheets.
- 4- In no event shall Sensitron Semiconductor be liable for any failure in a semiconductor device or any secondary damage resulting from use at a value exceeding the absolute maximum rating.
- 5- No license is granted by the datasheet(s) under any patents or other rights of any third party or Sensitron Semiconductor.
- 6- The datasheet(s) may not be reproduced or duplicated, in any form, in whole or part, without the expressed written permission of Sensitron Semiconductor.
- 7- The products (technologies) described in the datasheet(s) are not to be provided to any party whose purpose in their application will hinder maintenance of international peace and safety nor are they to be applied to that purpose by their direct purchasers or any third party. When exporting these products (technologies), the necessary procedures are to be taken in accordance with related laws and regulations.