

Technical Data Datasheet 4288 REV. A

SILICON CARBIDE 3-PHASE FULL WAVE BRIDGE

DESCRIPTION: 1200-VOLT, 5 AMP POWER SILICON CARBIDE 3-PHASE FULL WAVE BRIDGE IN A HERMETIC 5-PIN TO-258 (MO-078) PACKAGE.

FEATURES:

- NO RECOVERY TIME OR REVERSE RECOVERY LOSSES
- NO TEMPERATURE INFLUENCE ON SWITCHING BEHAVIOR

MAXIMUM RATINGS

ALL RATINGS ARE @ $T_C = 25$ °C UNLESS OTHERWISE SPECIFIED.

RATING	SYMBOL	MAX.	UNITS
PEAK INVERSE VOLTAGE	PIV	1200	Volts
MAXIMUM DC OUTPUT CURRENT (With $T_C = 65$ °C) PER LEG	Io	5	Amps
MAXIMUM REPETITIVE FORWARD SURGE CURRENT (t = 8.3ms, Sine) per leg, T_C = 25 $^{\circ}C$	I _{FRM}	30	Amps
MAXIMUM NON-REPETITIVE FORWARD SURGE CURRENT (t = 10 μ s, pulse) per leg, T _C = 25 $^{\circ}$ C	I _{FSM}	100	Amps
MAXIMUM POWER DISSIPATION, T _C = 25 °C	P _d	60	W
MAXIMUM THERMAL RESISTANCE, Junction to Case	$R_{ hetaJC}$	0.6	°C/W
MAXIMUM OPERATING AND STORAGE TEMPERATURE RANGE	Top, Tstg	-55 to +200	°C

^{*} Note: SiC semiconductors will handle at or above this operating and storage temperature. However, extended operational use of the packaged device above 175C may reduce its future performance. All qualification testing and screening per MIL-PRF-19500 will only be performed to 175C.

ELECTRICAL CHARACTERISTICS

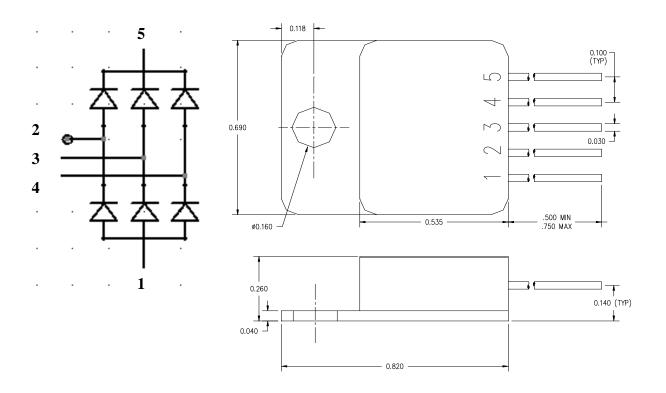
LLEGITIOAL GHARAGI ERROHOG			
CHARACTERISTIC	TYP	MAX.	UNITS
MAXIMUM FORWARD VOLTAGE DROP ($I_f = 5$ A PER LEG) V_f $T_J = 25$ °C	1.65	1.80	
T _J =150 °C	2.55	3.00	Volts
MAXIMUM REVERSE CURRENT (1200V PIV PER LEG) I_r $T_J = 25$ °C	0.05	0.20	
T _J = 150 °C	0.10	1.00	mA
JUNCTION CAPACITANCE (V _r =5V) per leg C _T	450		pF
TOTAL CAPACITANCE CHARGE (V _R =1200V, I _F =5A, di/dt=500A/ μ s and T _J =25°C) Q _C per leg		N/A	nC

Application Note: Customers should be aware that at the current stage of technical development of SiC, the reverse avalanche capabilities of the device are limited.

Customer designs will need to accommodate these limitations and avoid exposure of the device to this and other potentially damaging conditions in their applications.

Technical Data Datasheet 4288, Rev. A

MECHANICAL DIMENSIONS (inches) (MO-078)



PINOUT TABLE

DEVICE TYPE	PIN 1	PIN 2	PIN 3	PIN 4	PIN 5
3-PHASE FULL WAVE BRIDGE	DC(-)	AC(1)	AC(2)	AC(3)	DC(+)

Technical Data
Datasheet 4288 REV. A

Forward and Reverse Characteristics of Individual Diode

Figure 1. Forward Characteristics

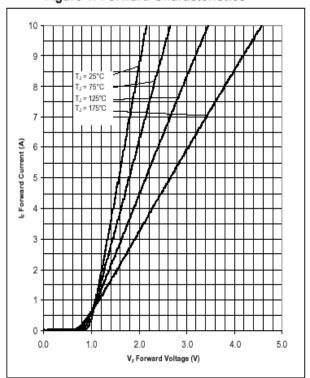
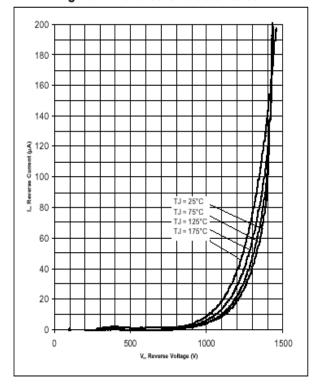


Figure 2. Reverse Characteristics



DISCLAIMER:

- 1- The information given herein, including the specifications and dimensions, is subject to change without prior notice to improve product characteristics. Before ordering, purchasers are advised to contact the Sensitron Semiconductor sales department for the latest version of the datasheet(s).
- 2- In cases where extremely high reliability is required (such as use in nuclear power control, aerospace and aviation, traffic equipment, medical equipment, and safety equipment), safety should be ensured by using semiconductor devices that feature assured safety or by means of users' fail-safe precautions or other arrangement.
- 3- In no event shall Sensitron Semiconductor be liable for any damages that may result from an accident or any other cause during operation of the user's units according to the datasheet(s). Sensitron Semiconductor assumes no responsibility for any intellectual property claims or any other problems that may result from applications of information, products or circuits described in the datasheets.
- 4- In no event shall Sensitron Semiconductor be liable for any failure in a semiconductor device or any secondary damage resulting from use at a value exceeding the absolute maximum rating.
- 5- No license is granted by the datasheet(s) under any patents or other rights of any third party or Sensitron Semiconductor.
- 6- The datasheet(s) may not be reproduced or duplicated, in any form, in whole or part, without the expressed writ ten permission of Sensitron Semiconductor.
- 7- The products (technologies) described in the datasheet(s) are not to be provided to any party whose purpose in their application will hinder maintenance of international peace and safety nor are they to be applied to that purpose by their direct purchasers or any third party. When exporting these products (technologies), the necessary procedures are to be taken in accordance with related laws and regulations.