

TECHNICAL DATA DATASHEET 5458, REV -

High Power Bipolar TVS Module (137KW/ 1600A) for Lightning Strike Protection

Application:

- Lightning strike protection
- 28V system bus protection
- 100% tested to 50/500 μs, 1600A Pulse
- 100% tested to MIL-STD-1275 Pulse
- · High power dissipation and bi-directional capability
- Load dump protection
- Through Hole Version LSP52A-1600-60
- Surface Mount Version LSP52B-1600-60



DO-160 Section 22 Level 5 Waveform 5B Compliant



actual part appearance may vary



actual part appearance may vary

Electrical Characteristics:

 $T_i = 25^{\circ}$ C unless otherwise specified

PARAMETER		SYMBOL	MIN	TYP	MAX	UNIT
Peak Pulse Power	50/500 µs waveform	P _{PPM}	-	137	-	KW
Peak Pulse Current	50/500 µs waveform	I _{PPM}	1600	-	-	А
Clamp Voltage @ I _{PPM}	50/500 µs waveform	V _{CL}	-	86	90	V
Reverse Standoff Voltage		V_{RWM}	52	-	-	V
Peak Pulse Power	MIL-STD-1275 waveform	P _{PPM}	-	4	-	KW
Peak Pulse Current	MIL-STD-1275 waveform	I _{PPM}	54	-	-	А
Clamp Voltage @ I _{PPM}	MIL-STD-1275 waveform	V _{CL}	-	73	77	V
Reverse Leakage Current @ V _{RWM}		I _R	-	-	30	μΑ
Breakdown Voltage @ I _T = 5mA		V_{BR}	60	64	-	V

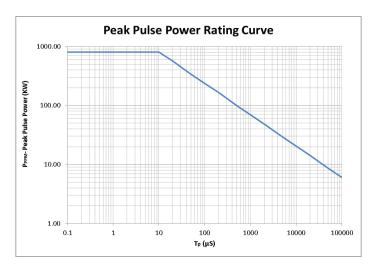
Package Characteristics

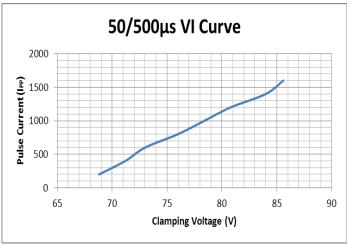
Recommended Operating Temperature Range	T _{OP}	- 40	-	85	°С
Junction Temperature Range	T _J	-40	-	150	°С
Storage Temperature Range	T _S	- 55	-	150	°С
Module Weight	М	-	20	-	gms

TECHNICAL DATA DATASHEET 5458, REV -

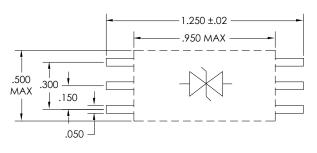
Electrical Schematic

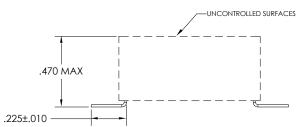




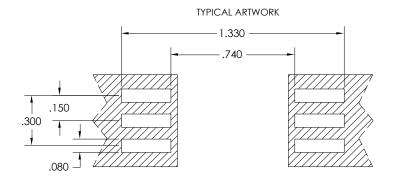


Mechanical Drawing: SCP-5282-6A





TOLERANCE = .005 UNLESS OTHERWISE NOTED

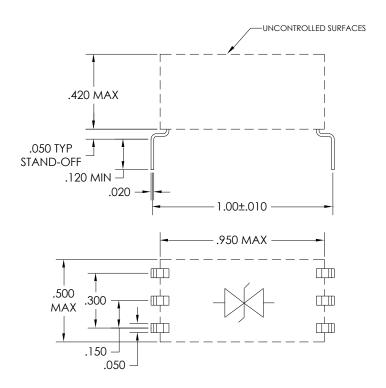


TECHNICAL DATA DATASHEET 5458, REV -

Soldering note:

Part has high heat capacity. Solder reflow profile may require longer soak times and/or higher temperatures to achieve proper reflow.

Mechanical Drawing: SCP-5282-6B



Soldering note:

Part has high heat capacity and may need to be pre-warmed prior to solder iron or wave solder reflow to achieve proper reflow.

DISCLAIMER

- 1- The information given herein, including the specifications and dimensions, is subject to change without prior notice to improve product characteristics. Before ordering, purchasers are advised to contact the Sensitron Semiconductor sales department for the latest version of the datasheet(s).
- 2- In cases where extremely high reliability is required (such as use in nuclear power control, aerospace and aviation, traffic equipment, medical equipment, and safety equipment), safety should be ensured by using semiconductor devices that feature assured safety or by means of users' fail-safe precautions or other arrangement.
- 3- In no event shall Sensitron Semiconductor be liable for any damages that may result from an accident or any other cause during operation of the user's units according to the datasheet(s). Sensitron Semiconductor assumes no responsibility for any intellectual property claims or any other problems that may result from applications of information, products or circuits described in the datasheets.
- 4- In no event shall Sensitron Semiconductor be liable for any failure in a semiconductor device or any secondary damage resulting from use at a value exceeding the absolute maximum rating.
- 5- No license is granted by the datasheet(s) under any patents or other rights of any third party or Sensitron Semiconductor.
- 6- The datasheet(s) may not be reproduced or duplicated, in any form, in whole or part, without the expressed written permission of Sensitron Semiconductor.
- 7- The products (technologies) described in the datasheet(s) are not to be provided to any party whose purpose in their application will hinder maintenance of international peace and safety nor are they to be applied to that purpose by their direct purchasers or any third party. When exporting these products (technologies), the necessary procedures are to be taken in accordance with related laws and regulations.