<u>SENSITRON</u> SEMICONDUCTOR

TECHNICAL DATA DATA SHEET 5561, Rev. B

HERMETIC SILICON CARBIDE RECTIFIER IN SMD-0.2 Patented Rugged Ceramic High Strength Package

DESCRIPTION: A Common Cathode 1200-VOLT, 3 AMP POWER SILICON CARBIDE RECTIFIER IN A HERMETIC High Strength SMD 0.2 PACKAGE

FEATURES:

• Patented rugged package design (enhanced temperature/power cycling capability over standard SMD-0.2 package)

- No recovery time or reverse recovery losses
- No temperature influence on switching behavior

MAXIMUM RATINGS ALL RATINGS ARE @ T_C = 25 °C UNLESS OTHERWISE SPECIFIED. RATING UNITS SYMBOL MAX. PEAK INVERSE VOLTAGE PIV 1200 Volts MAXIMUM DC OUTPUT CURRENT (With $T_c = 135$ °C) $|_{O}$ 3 Amps both legs in parallel MAXIMUM FORWARD SURGE CURRENT, each leg 13 Amps I_{FSM} $(t = 8.3 ms, Sine), T_{C} = 25 {}^{O}C$ MAXIMUM POWER DISSIPATION, $T_c = 25 {}^{\circ}C$ P_{d} 18.7 W MAXIMUM THERMAL RESISTANCE, Junction to Case, each leg 8 °C/W R_{0JC} MAXIMUM OPERATING AND STORAGE TEMPERATURE RANGE Top, Tstg -55 to °C +175

ELECTRICAL CHARACTERISTICS EACH LEG

CHARACTERISTIC	ТҮР	MAX.	UNITS
MAXIMUM FORWARD VOLTAGE DROP ($I_f = 2A$) $V_f T_J = 25 \degree C$	1.4	1.8	
T _J =175 °C	1.9	3.0	Volts
MAXIMUM REVERSE CURRENT (1200V PIV) I_r $T_J = 25 °C$	10	50	
T _J = 175 °C	40	150	μA
TOTAL CAPACITIVE CHARGE (V_R=1200V, I_F=2A, di/dt=200A/ $\mu s,$ T_J=25°C) Q_C	15		nC
TOTAL JUNCTION CAPACITANCE (V _r =400V, f=1MHz) C _T	11		pF

SENSITRON SHD671182P SEMICONDUCTOR **TECHNICAL DATA** DATA SHEET 5561, Rev. B 4 1 =-55°C 0.9 3.5 T₃= 25°C T₃= 75°C =125°C 0.8 T. =175°C 3 0.7 2.5 0.6 (mA) 0.5 2 (V) 1.5 _∝ 0.4 T,=-55°C 0.3 T_j= 25°C T_.= 75°C 1 0.2 =125°C Τ. T, =175°C 0.5

0.1

0

0

Figure 1. Forward Characteristics

1.5

 $V_{F}(V)$

2

2.5

3

3.5



 $V_{R}(V)$

1000

1500

500

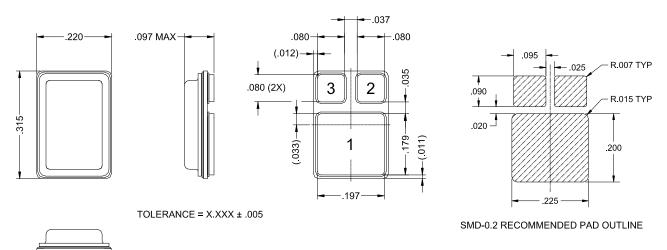
Mechanical Dimensions: in Inches

1

0

0

0.5

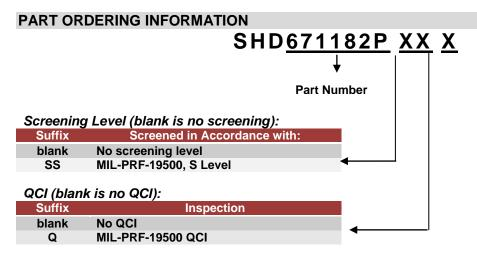


SMD-0.2 High Strength

PINOUT TABLE			
DEVICE TYPE	PIN 1	PIN 2	PIN 3
COMMON CATHODE	ANODE 1	CATHODE	ANODE 2

<u>SENSITRON</u> SEMICONDUCTOR

TECHNICAL DATA DATA SHEET 5561, Rev. B



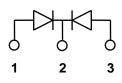
Application Note: Customers should be aware that at the current stage of technical development of SiC, the reverse avalanche capabilities of the device are limited.

Customer designs will need to accommodate these limitations and avoid exposure of the device to this and other potentially damaging conditions in their applications.

ORDERING INFORMATION

PART NUMBER	LID CONNECTION
SHD671182P	Floating
SHD671182PJ1	PIN 1
SHD671182PJ2	PIN 2
SHD671182PJ3	PIN 3

Common Cathode



DISCLAIMER:

- 1- The information given herein, including the specifications and dimensions, is subject to change without prior notice to improve product characteristics. Before ordering, purchasers are advised to contact the Sensitron Semiconductor sales department for the latest version of the datasheet(s).
- 2- In cases where extremely high reliability is required (such as use in nuclear power control, aerospace and aviation, traffic equipment, medical equipment, and safety equipment), safety should be ensured by using semiconductor devices that feature assured safety or by means of users' fail-safe precautions or other arrangement.

3- In no event shall Sensitron Semiconductor be liable for any damages that may result from an accident or any other cause during operation of the user's units according to the datasheet(s). Sensitron Semiconductor assumes no responsibility for any intellectual property claims or any other problems that may result from applications of information, products or circuits described in the datasheets.

4- In no event shall Sensitron Semiconductor be liable for any failure in a semiconductor device or any secondary damage resulting from use at a value exceeding the absolute maximum rating.

5- No license is granted by the datasheet(s) under any patents or other rights of any third party or Sensitron Semiconductor.

6- The datasheet(s) may not be reproduced or duplicated, in any form, in whole or part, without the expressed written permission of Sensitron Semiconductor.

7- The products (technologies) described in the datasheet(s) are not to be provided to any party whose purpose in their application will hinder maintenance of international peace and safety nor are they to be applied to that purpose by their direct purchasers or any third party. When exporting these products (technologies), the necessary procedures are to be taken in accordance with related laws and regulations.